# The SFF/STF Family

1. The Periodic Building Unit (PerBU) - 2. Type of Faulting - 3. The Layer Symmetry
4. Connectivity Pattern of the PerBU - 5. The Simplest Ordered End-Members
6. Disordered Materials Synthesized to Date - 7. Supplementary Information - 8. References

## **1. The Periodic Building Unit (PerBU)** is the *ac* layer shown in Figure 1:

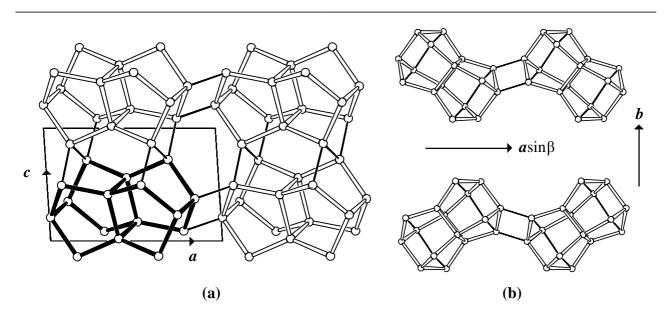


Figure 1: PerBU in the SFF/STF family of zeolite frameworks. (a): perspective view along b; (b): two parallel projections along c

The PerBU in the SFF/STF family is composed of T16 units (bold in Fig.1), related by pure translations along  $\boldsymbol{a}$  and  $\boldsymbol{c}$ . The T16 unit consists of a T4-ring capped on both sides by "roofs" of six T aoms. The PerBU's depicted in Figure 1b are identical and related by a rotation of 180° about  $\boldsymbol{b}$  or by a mirror plane perpendicular to  $\boldsymbol{b}$ . [Compare the T16 unit with the T16 units in IFR and STT].

- **2. Type of Faulting:** 1-dimensional stacking disorder of the PerBU's along *b*.
- **3. The Layer Symmetry:** the plane space group of the PerBU is P  $\bar{1}$   $\bar{1}$  ( $\bar{1}$ ).

# 4. Connectivity Pattern of the PerBU:

Neighbouring PerBU's can be connected along *b* in two different ways:

(a): neighbouring PerBU's are related by a pure translation along b. The resulting connectivity exhibits inversion symmetry (i; o) between successive layers.

(b): neighbouring PerBU's are related by a rotation of 180° about b. The connectivity now shows mirror symmetry ( $\mathbf{m}$ ; |) between successive layers.

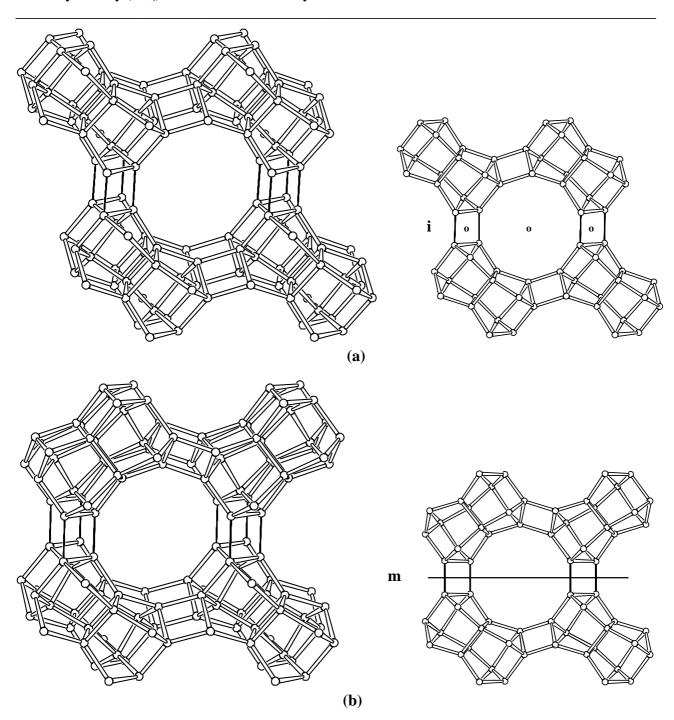


Figure 2: Perspective view (left) and parallel projection of the connection modes (a) and (b) in the SFF/STF family of zeolite frameworks seen along c

Once the distribution of the symmetry elements **i** and **m** between the PerBU's stacked along **b** is known, the 3-dimensional structure is defined.

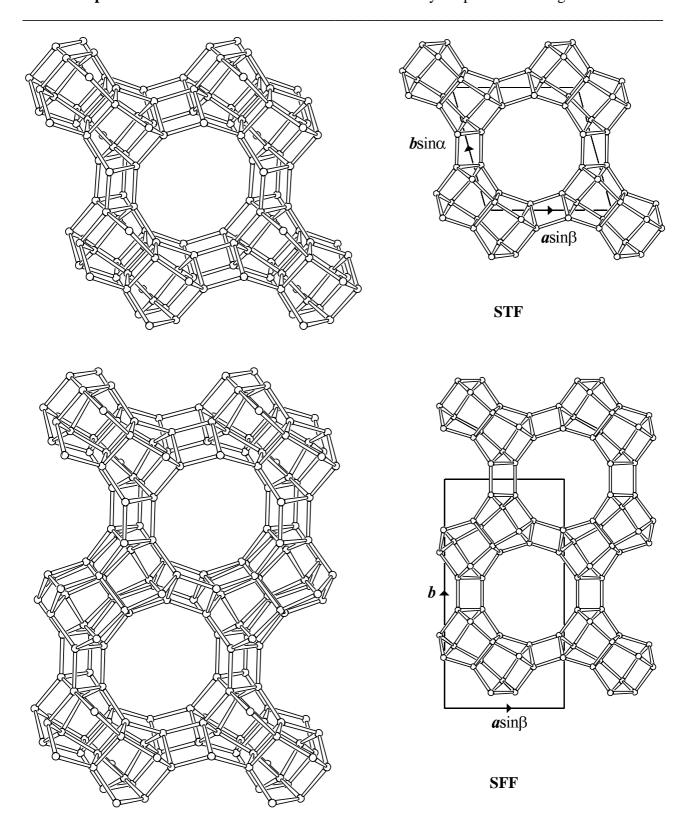


Figure 3: Perspective view and parallel projection along c of the unit cell content of the two simplest ordered end-members in the SFF/STF family: STF (top) and SFF (bottom)

#### 6. Disordered Materials Synthesized and Characterized to Date:

to be added

# 7. Supplementary Information

## 7.1 Comparison with IFR and STT:

The PerBU's in IFR and STT are also composed of T16 units and equal the chain (in IFR) and the *ac* layer (in STT) shown in Figure 4. These T16 units very much resemble the T16 unit in SFF/STF. [For more details: see the building schemes of IFR and STT in 'Schemes for Building Zeolite Framework Models' on <a href="http://www.iza-structure.org/databases/">http://www.iza-structure.org/databases/</a>

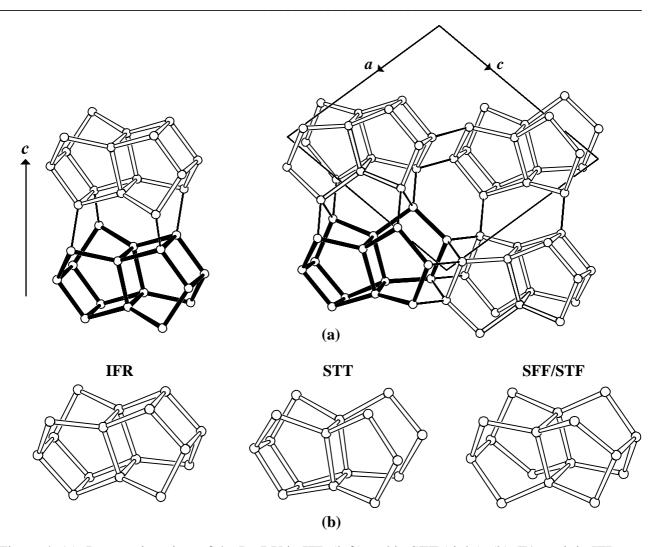


Figure 4: (a): Perspective view of the PerBU in IFR (left) and in STT (right); (b): T16 unit in IFR (left), in STT (middle) and (for comparison) in SFF/STF (right)

#### 8. References

(1) P. Wagner, S.I. Zones, M.E. Davis and R.C. Medrud, Angew. Chem., Int. Ed. **38**, 1269 (1999).